





ECUBE7

The E-CUBE 7 delivers **compact and powerful image performance** for a fast and confident clinical decision, a **smart-software package** for multiple applications, and **design ergonomics** to maximize space efficiency and mobility.

Embedded with ALPINION's core imaging technology and imaging platform, the E-CUBE 7 provides clinicians excellent 2D, color flow, CW/PW Doppler performance. The high-quality transducers of the E-CUBE 7, designed and developed by ALPINION, enhance the imaging performance of the E-CUBE 7. The E-CUBE 7 is the only system in its class that provides high featured transducers like singe crystal convex and phased array. The smart and intuitive application software and features of the E-CUBE 7 empower clinicians to make diagnostic decisions with confidence.



Powerful Image Performance

ALPINION's proprietary acoustic technologies generate refined signals that perfectly match impedance with the system.

The E-CUBE 7's advanced transducer portfolio is enhanced by acoustic technologies such as Crystal SignatureTM, ALPINION's unique single crystal technology. ALPINION's core imaging technologies process and refine signals under a flexible and reliable FleXcanTM Architecture imaging platform that guarantees uniform image quality.

Sophisticated post-processing imaging technology set,

Optimal Imaging Suite™ provides high-quality image performance.

Transducer

ALPINION's acoustic technology combined transducer set

Crystal Signature[™]

ALPINION's unique single crystal technology

SensitiView™

ALPINION's integrated acoustic technology for high resolution images

MicroFit™

ALPINION's ergonomic design technology for excellent grip and lightweight transducers

System Hardware

FleXcan[™] Architecture

ALPINIOIN's innovative flexible software driven imaging platform for system stability and easy upgrades with minimum hardware changes

Connectivity

DICOM 3.0 standard, MPPS and Modality work list

Excellent storage capability

Optimal storage formats (USB, CD/DVD and network storage connections)

Software

Optimal Imaging Suite™

ALPINION's core imaging technology set (SCI, FTHI, FCI, SRI and FullSRI™)

Volume Master™

ALPINIOIN's lucrative 3D/4D engine for routine OB/GYN exams

Xpeed™

One touch auto optimization for 2D, Color and Doppler

Auto IMT

Auto trace PW, CW

Application Specific Measurement Package



Slim & Powerful

Optimized Solutions for Multiple Applications

The smart software and features empower clinicians to make diagnostic decision with confidence. The E-CUBE 7's excellent image quality and fast workflow enhance diagnostic efficiency and productivity through the applications. The E-CUBE 7 is the **All-in-One Solution** you need.

General Imaging



- · High resolution abdominal images from a single crystal convex transducer
- · Excellent Color/Doppler image performance
- · XpeedTM, One touch optimization for 2D, Color and Doppler
- · Auto trace PW, CW

Shared Service



- \cdot High resolution and deep penetration image for abdominal scan and cardiac exam
- · Single crystal transducers with deep penetration and high sensitive image
- · Excellent CW, PW Doppler performance
- · Full measurement echo package and CV tool

Musculoskeletal



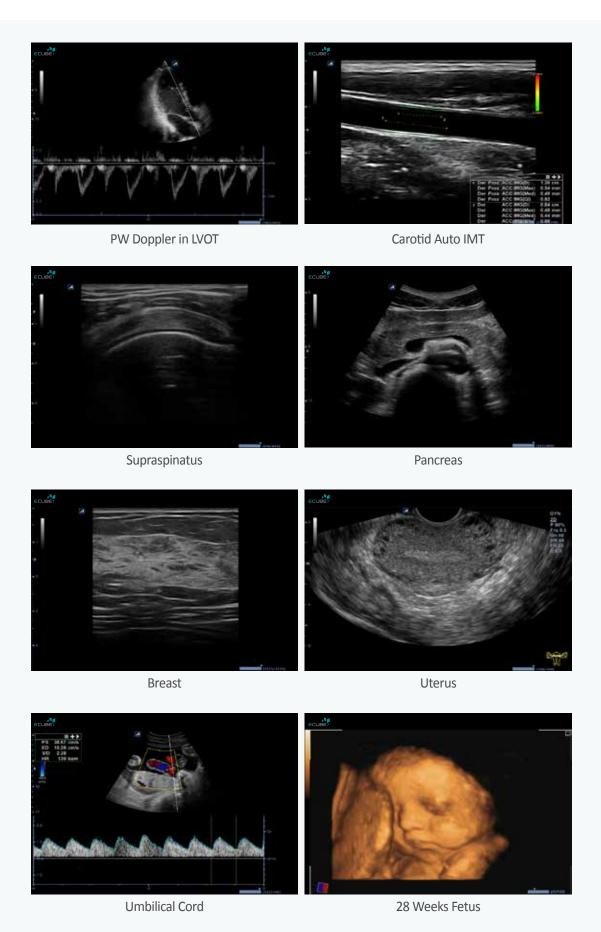
- · High-performance linear transducer set: L3-8, L3-12, L3-12H^{WD}, L3-12H . L8-17
- · Trapezoid imaging for wide view
- · Excellent linear image performance for accurate FNA procedure and needle injection

OB/GYN



- · Volume MasterTM ALPINION's lucrative 3D/4D engine for routine OR/GYN exams
- \cdot Application-dedicated software and single crystal transducers (SC1-6)
- · 60 mm wide linear transducer for breast exam (L3-12HWD)

Image Gallery

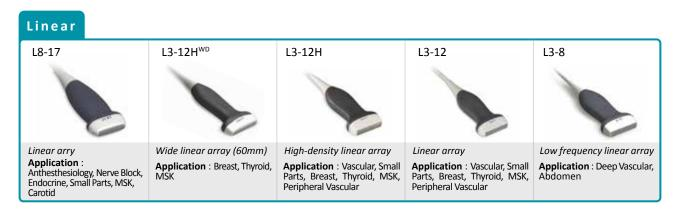


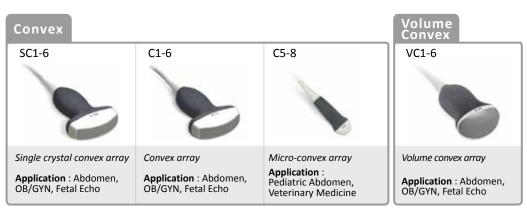


High quality transducers

ALPINION's uniform and fundamentally excellent image performance is the result of an unique and proprietary acoustic technology.

The E-CUBE 7's high quality transducers provide clinicians with high definition image, excellent grip, easy contact and reliable performance.

















ALPINION promises to provide these three values to customers. **We are Ultrasound Professionals**



ALPINION MEDICAL SYSTEMS

ALPINION MEDICAL SYSTEMS was established in 2007 as a true value innovator in the medical imaging industry. Based on its proprietary core acoustic technologies, ALPINION sets up value innovative diagnostic imaging portfolio (E-CUBE series) and therapeutic ultrasound portfolio (VIFU series). From acoustic engineering to diagnostic and therapeutic ultrasound, ALPINON exerts every effort to deliver the most reliable, uniform and fundamentally excellent medical imaging performance to customers.

ALPINION's value innovative HIFU portfolio encompasses the clinical HIFU system for human cancer treatment (VIFU 5000 to be released in 2014) and pre-clinical HIFU system for animal research (VIFU 2000, WET / DRY type).

ALPINION's sole shareholder, ILJIN was established in 1967 and is a global manufacturer and supplier with a turnover of USD 2.5 billion (FY 2012) and 5,300 employees globally. ILJIN holds 14 affiliates and has business fields of display, smartphone touch screens and heavy electrical equipment, industrial diamonds, steel pipes and cables, and medical device.

GLOBAL ALPINION HEADQUARTERS

Verdi Tower, 72, Digital-ro 26-gil, Guro-gu, Seoul, 152-848, Korea

Homepage www.alpinion.com

E-mail international@alpinion.com

TEL +82-2-3282-0900 FAX +82-2-851-5591

 $Copyright@2014\ ALPINION\ MEDICAL\ SYSTEMS\ CO.,LTD.\ All\ rights\ reserved.$ Catalogue contents may be partly changed without prior notice to customers due to performance enhancements.